

G28M 28KVA Military Generator





G28M 28KVA Military Generator

Generators are the systems which turn mechanical energy into electric energy and they provide continuous power requirements and energy needs of Turkish Armed Forces and law enforcement forces during battle with high efficiency at NATO standards. Generators are grouped according to their dimensions and types. Nero Industry can design, test and produce special sized generators between 2 KW and 1000 KW conforming to NATO Military standards. It produces super silent generators with 65 db sound level at 7 meters. Dual type generators which backup each other and also communicate, are other equipment of generator family. It creates solutions for the requirements of law enforcement forces as mobile and stable.

ADVANTAGES G5M GENERATOR CONTAINS:

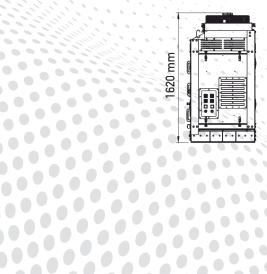
- The generator has the capability to get activated automatically in case the mains electricity coming to equipment shelter is cut.
- Military model AGM battery is used on G28M.
- Generator battery provides at least 40Ah capacity. (Battery has the capacity to activate the generator at least 3 times at -32°C ambient temperature using pre-heater.)
- G28M has Diesel engine, F54, F34, F65 operate with fuel.
- Control board, has IP67 protection standard.
- Generator has the capability to operate at full-load for at least 8 (eight) hours by its own tank without any refuel.
- It enables 220 VAC/50 Hz single-phase output.
- The connectors on the generator are produced in accordance with MIL-DTL-38999 and/or VG95234 standards.
- 3 years of Guaranty.

Output Voltage	380 VAC
Continuous Power	22,5 KVA
Output Power	28 KVA
Maximum Ampere	33 A
Operating Temperature	-32℃ - +55℃
Storage Temperature	-40°c - +60°c
Integrated Cooling System	Water Cooled
Sound Level	64 dB @ 7m
Maximum Operating Elevation	3000 m
Protection Level	IP23
System Weight	1000 Kg ±5
Connection Type	RS422 – TCP
Generator Fuel Consumption	8,6 L/S
DIMENSIONS (Main Engine Unit) (LengthxWidthxHeight)	1198mmx800mmx1620mm ±5

ENGINE SPECIFICATIONS		
Engine	Kubota	
Engine Type	Water Cooled Vertical Diesel	
Intake System	Natural Intake	
Cooling	Liquid Cooling	
Output Power	33 kW	
Maximum Speed (rpm)	3000 rpm	
Starting	Electrical Starter	


ENVIRONMENTAL TESTS			
Low Pressure (Operational)	Min. 3000 m		
Solar Radiation	MIL-STD-810G, Method 505.5, Prosedüre I, Kategori A2		
Low Temprature (Operational)	MIL-STD-810G, Method 501.5, Procedure II, 49°C+ Solar Radiation		
High Temprature (Storage)	MIL-STD-810G, Method 501.5, Procedure I, 60°C		
Low Temprature (Operational)	MIL-STD-810G, Method 502.5, Procedure II, -20°C		
Low Temprature (Storage)	MIL-STD-810G, Method 502.5, Procedure I, -40 °C		
Humidity	MIL-STD-810G, Method 507.5, Procedure II, Figüre 507.5-7		
Rain	MIL-STD-810G, Method 506.5, Procedure II		
Vibration	To MIL-STD-810G, Method 514.6, Procedure I, Category 4, Table 514.6 C-VI, Figure 514.6 C-3 (3 axes)		
Shock	MIL-STD810G, Method 516.6, Procedure I, Functional shock, 20 g 11 ms, Table 516.6-II, Sawtooth 3 axis.		
Dust and Sand	MIL-STD-810G, Method 510.5, Procedure I, Procedure II		

EMI/RFI SPI	ECIFICATIONS —
MIL-STD-461E/F Standard	CE102, RE102, CS101, CS114, CS115,
	CS116, RS103 Procedures




.....

.....







A3008 GENERATOR CONTROL UNIT



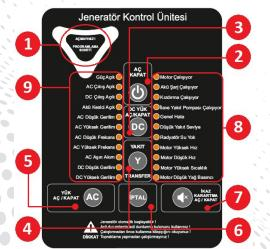
- It is positioned on the generator so that user can easily interfere in case of maintenance.
- It shows existing error and health status of the generator.
- It has 95% BIT capability.
- It is designed as per IP67 Standards. It also provides the opportunity to reach last 500 detailed log thanks to diagnostic.
- It enables to operate in 9-36 volts range.
- The signals trasnferred only with connectors, there is no need for panel.
- It is conformant to MIL-STD-810G and MIL-STD-461E/F standards.

TECHNICAL SPECIFICATIONS

Dimensions (Widthx-lengthxheight)	83x161x212+5 mm
Weight	0,9 kg+0.1
Communication Proto- col	CANBUS J1939 – RS485 – RS422
Operation Voltage	9-36V DC

ERROR LEDS

•	AC Over Current
•	General Error
•	Low Fuel Level
•	Radiator No Water
•	Engine High Temperature
•	Engine Low Oil Pressure



BUTON SPECIFICATIONS

	1.	Programming Socket	6.	Cancel
	2.	Generator On/Off	7.	Warning Dimming On/Off
,	3.	DC Load On/Off	8. /	Right Led Warnings
, ,	4.	Fuel Transfer	9.	Left Led Warnings
111.	5.	AC Load On/Off	,	